Central Hill Country Housing Report

December 2023



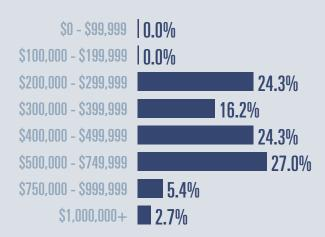
Median price

\$441,500

1 7 %

Compared to December 2022

Price Distribution





Active listings

23.9

441 in December 2023



Closed sales

0%

39 in December 2023



Days on market

Days on market 133
Days to close 16

Total 149

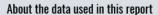
54 days less than December 2022



Months of inventory

9.1

Compared to 6.0 in December 2022









Blanco County Housing Report

December 2023



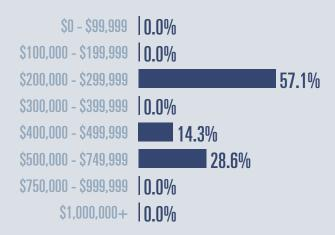
Median price

\$278,000

+34.1[%]

Compared to December 2022

Price Distribution





142 in December 2023



8 in December 2023



Days on market

Days on market 96
Days to close 25

Total 121

73 days less than December 2022



Months of inventory

9.8

Compared to 7.3 in December 2022

About the data used in this report







Gillespie County Housing Report

December 2023



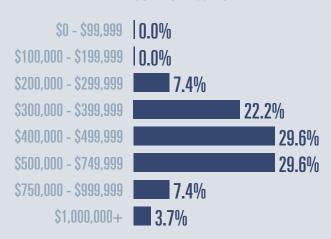
Median price

\$449,000

+24.5[™]

Compared to December 2022

Price Distribution





263 in December 2023



28 in December 2023



Days on market

Days on market 133
Days to close 14

Total 147

33 days less than December 2022



Months of inventory

8.7

Compared to 5.3 in December 2022

About the data used in this report







Kimble County Housing Report

December 2023



Median price \$218,860

1100%

Compared to December 2022

Price Distribution

	0.0%	\$0 - \$99,999
	0.0%	\$100,000 - \$199,999
100.0%		\$200,000 - \$299,999
	0.0%	\$300,000 - \$399,999
	0.0%	\$400,000 - \$499,999
	0.0%	\$500,000 - \$749,999
	0.0%	\$750,000 - \$999,999



11 in December 2023



\$1,000,000+ 0.0%

1 in December 2023



Days on market

Days on market 392
Days to close 18
Total 410

410 days more than December 2022



Months of inventory

13.2

Compared to 6.5 in December 2022

About the data used in this report







Mason County Housing Report

December 2023



Median price

\$222,500

+53.2[%]

Compared to December 2022

Price Distribution

\$200,000 - \$299,999 100.0%

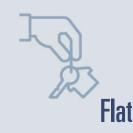
\$300,000 - \$399,999 | 0.0% \$400,000 - \$499,999 | 0.0% \$500,000 - \$749,999 | 0.0%

\$750,000 - \$999,999 | **0.0%** \$1,000,000+ | **0.0%**

Active listings

25%

25 in December 2023



Closed sales

1 %

2 in December 2023



Days on market

Days on market 132
Days to close 15

Total 147

379 days less than December 2022



Months of inventory

9.4

Compared to 5.9 in December 2022

