Central Hill Country Housing Report

August 2022



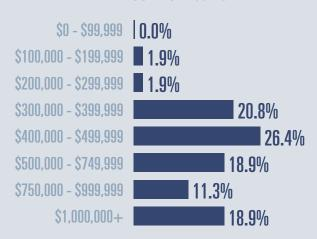
Median price

\$498,400

1 2[%]

Compared to August 2021

Price Distribution






Active listings

84.3

328 in August 2022



Closed sales

39.1

56 in August 2022



Days on market

Days on market 76
Days to close 44

Total 120


21 days more than August 2021



Months of inventory

5.0

Compared to 2.3 in August 2021









Blanco County Housing Report

August 2022



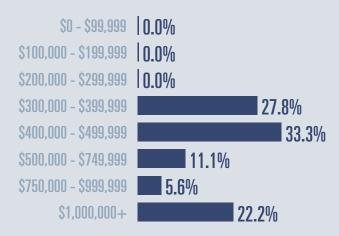
Median price

\$481,450

17.4[%]

Compared to August 2021

Price Distribution





114 in August 2022



19 in August 2022



Days on market

Days on market 59
Days to close 89

Total 148


47 days more than August 2021



Months of inventory

5.3

Compared to 2.5 in August 2021









Gillespie County Housing Report

August 2022



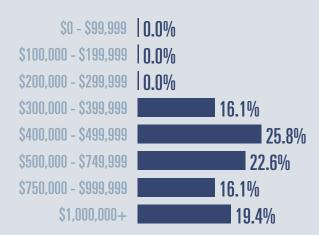
Median price

\$543,000

+15.9[%]

Compared to August 2021

Price Distribution





174 in August 2022



32 in August 2022



Days on market

Days on market 75
Days to close 20

Total 95

5 days less than August 2021



Months of inventory

4.4

Compared to 2.1 in August 2021

About the data used in this report







Kimble County Housing Report

August 2022



Median price \$565,000

1100%

Compared to August 2021

Price Distribution

	0.0%	\$0 - \$99,999
	0.0%	\$100,000 - \$199,999
	0.0%	\$200,000 - \$299,999
	0.0%	\$300,000 - \$399,999
	0.0%	\$400,000 - \$499,999
100.0%		\$500,000 - \$749,999
	0.0%	\$750,000 - \$999,999
	0.0%	\$1,000,000+



12 in August 2022



1 in August 2022



Days on market

Days on market 51
Days to close 48

Total 99

99 days more than August 2021



Months of inventory

13.1

Compared to 8.4 in August 2021

About the data used in this report





Mason County **Housing Report**

August 2022

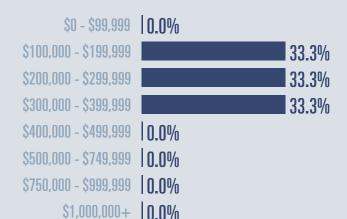


Median price \$250,000

+4.6%

Compared to August 2021

Price Distribution







3 in August 2022



Days on market

Days on market 195
Days to close 20

Total 215

157 days more than August 2021



Months of inventory

0.0

Compared to 2.9 in August 2021

About the data used in this report





